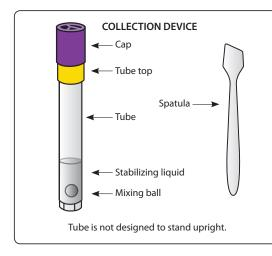


For microbiome



Summary and explanation of the kit:

PERFORMAbiome[™]•GUT provides the materials and instructions for collecting and stabilizing microbial DNA from an animal fecal sample.

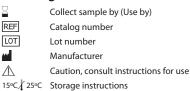
Warnings and precautions:

- FOR ANIMAL USE ONLY.
- FOR EXTERNAL USE ONLY.
- Do NOT remove the yellow tube top from the tube.
- Do NOT spill the stabilizing liquid in the tube.
- Wash with water if liquid comes in contact with eyes or skin. Do NOT ingest.
 See MSDS at www.dnagenotek.com
- If fecal sample is liquid or animal has diarrhea, wait until the next normal bowel movement to collect.
- · Small items may pose a choking hazard.

Storage: Room temperature storage pre- and post-collection 15°C to 25°C (60°F to 78°F).

Ship in accordance to applicable regulations covering transport of biological specimens.

Label legend:



15°C / 25°C Storage instruc 60°F / 78°F

COLLECTION INSTRUCTIONS

Read all instructions prior to collection

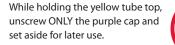
Other languages are available at www.dnagenotek.com

Preparation:

Have toilet paper or tissues available for the collection.

Procedure:





IMPORTANT:

Do NOT remove the yellow tube top. Do NOT spill the stabilizing liquid in the tube.

Use the spatula to collect a small amount of the dropped fecal sample.

Actual size of fecal sample.



Transfer the fecal sample into the top portion of the yellow tube top. Repeat until the sample fills the yellow tube top.

IMPORTANT:

Do NOT push sample into the tube.

- Scrape horizontally across the tube top
- to level the sample and remove any excess.

Wipe exterior of tube and top with toilet paper or tissues as needed.

Pick up the purple cap and screw onto the yellow tube top until tightly closed.



₹Fil

For **a minimum of 30 seconds**, shake the sealed tube as hard and fast as possible in a back and forth motion.

The fecal sample will be mixed with the stabilizing liquid in the tube; not all particles will dissolve.

IMPORTANT: Continue shaking if **large** particles remain as shown in figure A.

Place only the tightly sealed tube with collected sample back into the original packaging.

Dispose of spatula, toilet paper or tissues and user instructions.

IMPORTANT: Send the sample for processing following the delivery instructions supplied separately by the kit provider.

For Animal Use Only

DNA GENOTEK

DNA Genotek Inc

3000 - 500 Palladium Drive

Ottawa, ON, Canada K2V 1C2

Superior samples Proven performance

Toll-free (North America): 1.866.813.6354 Tel: +1.613.723.5757 • Fax: +1.613.723.5057 info@dnagenotek.com www.dnagenotek.com PERFORMAbiome[™] is a trademark of DNA Genotek Inc.

Some DNA Genotek products may not be available in all geographic regions, contact your sales representative for details. All DNA Genotek protocols, white papers and application notes, are available in the support section of our website at www.dnagenotek.com.

Patent (www.dnagenotek.com/legalnotices) © 2019 DNA Genotek Inc., a subsidiary of OraSure Technologies, Inc., all rights reserved. PD-PR-00712 Issue 2/2019-09







