

Quality, Yield, Performance and Bacterial Content of gDNA from cattle nasal samples collected and purified using Performagene™•LIVESTOCK

R.M. Iwasiow, C.M.P. James, and Jacques Niles DNA Genotek Inc., Ottawa, ON, Canada

PerformageneTM·LIVESTOCK is a kit designed for noninvasive collection of genomic DNA from cattle. In this document, we demonstrate that the average DNA yield recovered from cattle nasal samples is 24.2 ug. The DNA has an average corrected A_{260}/A_{280} ratio of 1.7, and a molecular weight > 23kb. The average bacterial DNA content from the Performagene•LIVESTOCK samples is 3.3%.

Introduction

Quick, reliable and easy-to-use sample collection methods facilitate and accelerate molecular genetic experiments.

The Performagene•LIVESTOCK kit is designed for reliable collection of genomic DNA (DNA) from unrestrained cattle. The product is an all-in-one system for collection, stabilization, transportation and extraction of DNA from nasal samples. Once the nasal sample is collected into the Performagene•LIVESTOCK solution a large amount of DNA is released and stabilized at room temperature. The solution is bacteriostatic and minimizes the bacterial content in the sample after collection. Performagene•LIVESTOCK is ideal for the collection of large amounts of high quality DNA from cattle where blood is difficult to obtain and tail hairs or ear punches are inefficient to process and can provide a low quality and quantity of DNA.

Materials and Methods

Cattle Nasal Sample Collection/Purification

Nasal samples were collected from 225 unrestrained cattle ranging in age from 4 days to 14 years. During the field collection, no regard was taken to the last time the cattle ate or drank. After collection using Performagene•LIVESTOCK samples were transported at room temperature to the lab. Once at the lab the samples were heated at 50°C for 1 hour in a water bath. Following the heating step a 500 µL aliquot was purified according to the Performagene•LIVESTOCK purification protocol (PD-PR-083 Issue 3.0).

DNA Analysis

DNA was quantified by fluorescence following the DNA Quantification Using Sybr Green I dye and a Micro-Plate Reader protocol (PD-PR-075). The absorbance spectrum between 320nm and 230nm was determined using a Tecan Infinite M200. The A₂₆₀ and A₂₈₀ values were corrected for minor amounts of turbid material by subtracting the A₃₂₀ value. The molecular weight of the DNA was determined by electrophoresis on a 0.8% agarose gel using a Lambda/HindIII DNA marker. Purified DNA was shown to be of sufficient quality for real-time PCR by amplifying a portion of the bovine thymidylate synthetase gene.

Quick to PCR Assay

Performagene•LIVESTOCK samples can also be quickly prepared for use in downstream applications without the need for full purification. Raw (unpurified) samples were prepared for real-time PCR according to protocol PD-PR-098. Up to 2.5 μ L of the prepared sample was used in each PCR reaction.

Bacterial DNA Analysis

Bacterial DNA was quantified using a real-time PCR assay (PD-PR-065 Issue 1.0). PCR primers were chosen from a region of the 16S rRNA gene which is known to be conserved across a wide variety of microorganisms. Randomly selected, 68 Performagene•LIVESTOCK samples were tested for the 16S rRNA gene by quantitative PCR using a Rotor-Gene[™] 6200 real-time thermal cycler (Corbett Research). Each reaction used 15 ng of total DNA as the template. To check the efficiency of each reaction, a second 15 ng aliquot from each sample was spiked with 5 ng of bacterial control DNA and run alongside the first sample. Assuming the reactions were perfectly efficient, the amount of bacterial DNA should be 5 ng plus the amount of the unknown bacterial DNA. A standard curve was used to quantify the samples. Purified bacterial control DNA, used to construct the standard curve, was obtained from Sigma (E.coli, strain B, Cat. #D4889).

Results

DNA Yield & Spectral Quality

A subset of nasal samples collected from 225 unrestrained cattle were used for the experiments. Following the purification protocol supplied with the Performagene•LIVESTOCK kit (PD-PR-083 Issue 3.0) the DNA was measured using fluorescence with Sybr Green I dye according to protocol PD-PR-075. The average amount of collected bovine DNA was 24.2 µg. A similar amount of DNA was collected from



different breeds (Table 1). A yield scatter plot (Figure 1) demonstrates the yield distribution based on animal age. The purity of the recovered DNA was assessed by the corrected A_{260}/A_{280} ratio. Absorbance at wavelengths 260 nm, 280 nm, and 320 nm was measured. The absorbance at wavelength of 320 nm which corresponds to presence of turbid (insoluble) material was subtracted from the A_{260} and A_{280} values before calculating the A_{260}/A_{280} ratio. The average A_{260}/A_{280} ratio for 68 randomly selected bovine samples was 1.7. The quality of the samples was further assessed by running 10 randomly selected purified samples on an agarose gel (Figure 2). Using a Lamda-HindIII ladder we were able to demonstrate that the purified DNA had a molecular weight >23kb.

Breed of Cattle	Average amount of Total DNA (µg)
Holstein	24.0
Hereford	31.2
Brown Swiss	15.9
Simmental	21.9

Table 1: Average amount of DNA collected from 4 different bovine breeds.

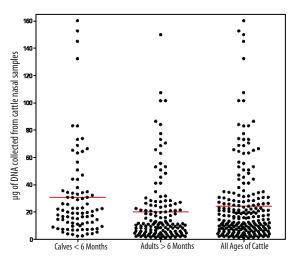


Figure 1: Scatter plot of DNA yield from 225 cattle (85 calves and 140 adults). The average amount of DNA is shown by the red line, calves =31 μ g, adults =20.1 μ g, total = 24.2 μ g.

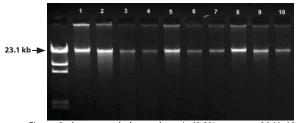


Figure 2: Agarose gel electrophoresis (0.8% agarose, 90 V, 60 min) of DNA from 10 bovine samples purified within 72 hours of sample collection. A Lambda-Hindlll digest was used as a marker in Lane 1.

The purified DNA was shown to be of sufficient quality for use in real-time PCR assays by amplifying a section of the bovine thymidylate synthetase gene. Both calf and cow samples successfully amplified 100% of the time (Figure 3).

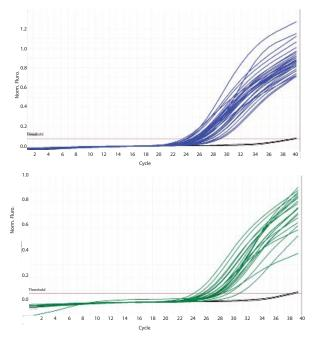


Figure 3: Real-time PCR analysis of cattle samples. Curves represent successful amplification of the bovine thymidylate synthetase gene. Blue lines represent DNA collected from calves < 6 month old. Green lines represent DNA collected from cattle > 6 month old. Black lines are no template controls.

Quick to PCR Assay

In order to streamline sample processing, Performagene•LIVESTOCK samples can be quickly prepared for downstream applications such as realtime PCR through the use of Performagene Direct reagent (PG-L2). An aliquot of the same samples that were purified in the above experiments were also processed using reagent PG-L2 according to protocol PD-PR-098. The prepared samples were used in a real-time PCR assay which amplified a portion of the bovine thymidylate synthetase gene. All of the tested samples amplified successfully (Figure 4).



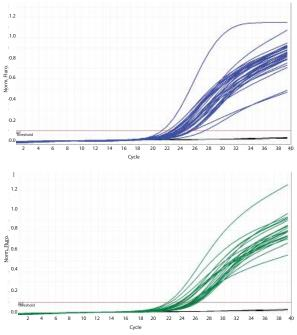


Figure 4: Real-time PCR analysis of bovine samples after quick to PCR protocol. Curves represent successful amplification of the bovine thymidylate synthetase gene. Blue lines represent DNA collected from calves < 6 month old. Green lines represent DNA collected from cattle > 6 month old. Black lines are no template controls.

Bacterial DNA Content

Bacterial DNA content was assessed using a realtime PCR assay with universal bacterial primers. The universal primers against a highly conserved region of the 16S rRNA gene allow for an accurate assessment of total bacterial DNA content in bovine samples. Using this method bacterial DNA has been identified as the minor component of total DNA in bovine nasal samples with an average of 3.3%, ranging between 0.4% and 14.2%.

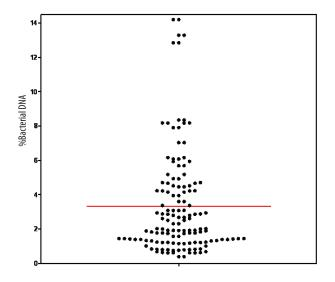


Figure 5: Bacterial DNA as a percentage of total DNA in 68 bovine Performagene^m-LIVESTOCK samples. The horizontal red line represents the median value (3.3%).

Conclusion

Performagene•LIVESTOCK is a non-invasive collection kit that stabilizes DNA from bovine nasal samples at room temperature. The resulting purified DNA is of high quality as assessed by the A260/A280 ratio (1.7) and high molecular weight (>23 kb) as assessed by agarose gel electrophoresis. For the 225 collected samples, we observed an average DNA yield of 24.2 µg. Bovine nasal samples contain very little bacterial DNA, with an average bacterial DNA content of only 3.3%. Performagene•LIVESTOCK contains potent antibacterial agents which prevent the growth of bacteria between the time of collection and the time of DNA purification. In summary, the Performagene•LIVESTOCK kit is an easy and reliable method for collecting high quality bovine genomic DNA.

www.dnagenotek.com info@dnagenotek.com Tel.: (613)723-5757